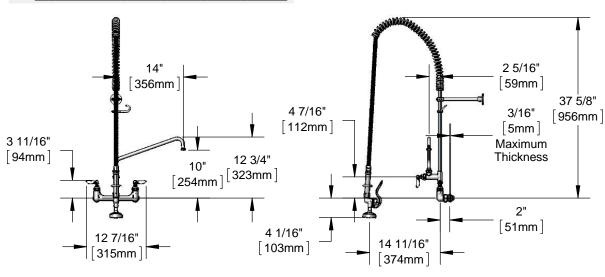
Easy Install


Pre-Rinse Unit

### **Architect/Engineering Specifications:**

8" wall mount mixing faucet with polished chrome plated brass body, add-on faucet with compression cartridge and lever handle, 14" swing nozzle with stream regulator outlet, 18" riser, 56" flexible stainless steel hose with heat resistant handle, 1.42 GPM spray valve, compression cartridges with spring checks, lever handles, 1/2" NPT female inlets, 6" adjustable wall bracket, spray valve holder and overhead spring. Certified to ASME A112.18.1/CSA B125.1, NSF 61-Section 9 and NSF 372. EPAct 2005 compliant.

Job Name	
Model Specified	Quantity
Variations Specified	
Date	





#### Features & Benefits:

- 8" wall mount mixing faucet w/ polished chrome plated brass body
- EasyInstall add-on faucet w/ polished chrome plated brass body
- 14" swing nozzle w/ stream regulator outlet (Series 1)
- 18" rise
- 56" flexible stainless steel hose w/ heat resistant gray handle and hold down ring
- 1.42 GPM spray valve
- Eterna compression cartridges with spring checks to prevent cross flow of water
- Lever handles w/ color coded indexes
- 1/2" NPT female eccentric inlets with Ø 2" flanges
- Adjustable centers from 7 3/4" to 8 1/4"
- 6" adjustable wall bracket
- Material: Polished chrome plated brass body, add-on faucet, riser & spray valve body, stainless steel hose, and chrome plated metal handles

## Optional Add-On Faucet Outlets (Series 1 / VR Series 6)

GPM	Aerated	VR Aerated (VR Laminar)
1.0	□ B-0199-01-F10	□ B-0199-06-F10
1.5	□ B-0199-01-WS	□ B-0199-06-WS
2.2	□ B-0199-01	□ B-0199-06

# **Product Compliance:**

- ASME A112.18.1 / CSA B125.1
- NSF 61 Section 9
- NSF 372 (Low Lead Content)
- EPAct 2005 (PRSV)

Warranty: Three Year (Limited)

### **Performance Data:**

Pressure: 20 - 125 psiTemperature: 40°F - 140°F

Flow Rate:

Spray Vale: 1.42 GPM @ 60 psi Add on Faucet: 8.91 GPM @ 60 psi

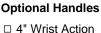
### **Optional Cartridges With Checks**

- □ Quarter Turn Cerama w/ Check Valve
- □ Quarter Turn Eterna w/ Spring Check (Std)

### **Optional Pre-Rinse Spray Valves**

- ☐ B-0107 (1.42 GPM) (Standard) ☐ B-0107-C (0.65 GPM)
- □ B-0107-C (0.65 GPM)□ B-0107-J (1.07 GPM)□ B-0108 (1.48 GPM)
- = = :::: (....,
  - 2 Saddleback Cove Travelers Rest, SC 29690 Ph 800-476-4103 • Fax 864-834-3518





- □ Lever (Standard)
- $\square$  4-Arm







T&S BRASS AND BRONZE WORKS, INC.



